Note Matching

Name			
Data			



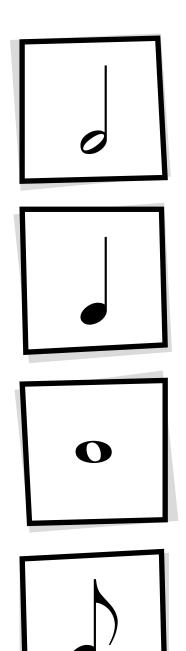
Draw a line to match the notes with their names.

Whole note

Minim

Crotchet

Quaver




Note Matching

Name			
Date			



Cut out the notes at the bottom of the page and stick each one beside its name.

Whole note	
Minim	
Crotchet	
Quaver	




Circle The Note

Name	
Date	



Circle whole notes in **red**Circle crotchets in **pink**

Circle minims in **blue**Circle quavers in **green**



Number of whole notes	Number of minims	
Number of crotchets	Number of quavers	

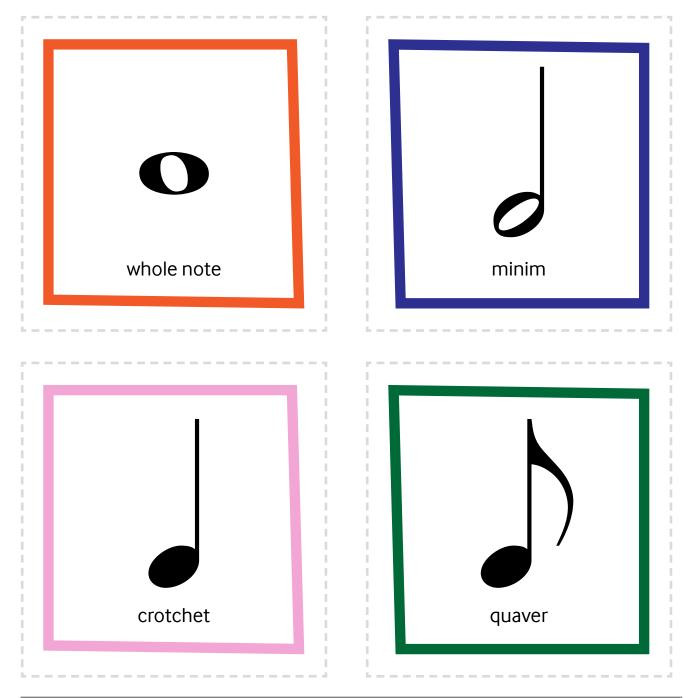
Draw Those Notes

Name	
Draw a red whole note	
Draw a blue minim	
Draw a pink crotchet	
Draw a green quaver	
Draw a purple double quaver	

Pupil Mini Flashcards (Early Level)



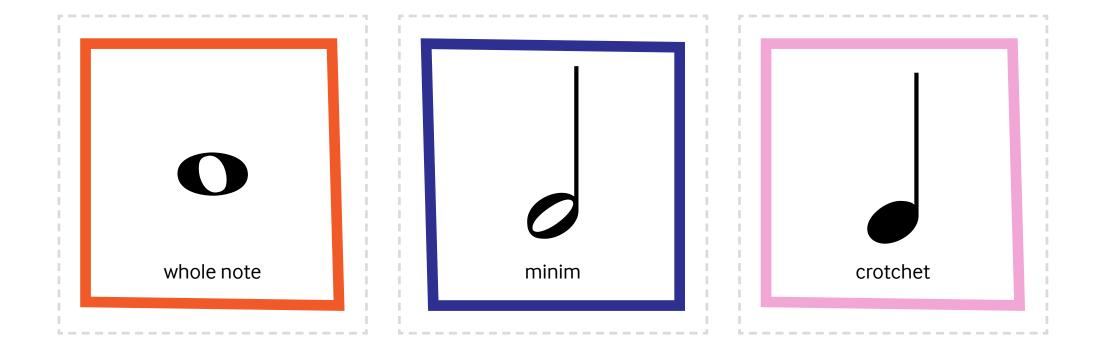
Note for teachers – you may want to print these onto card. Alternatively, use four different colours of card for pupils to stick each note onto. Fix together with string or a paper fastener. These cards are used throughout the project so make sure pupils keep them safe!



Pupil Mini Flashcards (First Level)



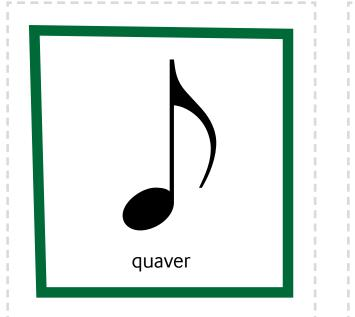
Note for teachers – you may want to print these onto card. Alternatively, use five different colours of card for pupils to stick each note onto. Fix together with string or a paper fastener. These cards are used throughout the project so make sure pupils keep them safe!




The Brassketeers © Scottish Opera

Pupil Mini Flashcards (First Level) cont.







The Brassketeers © Scottish Opera